SPEC FILE

Zoom Lens

ET-D3LET80

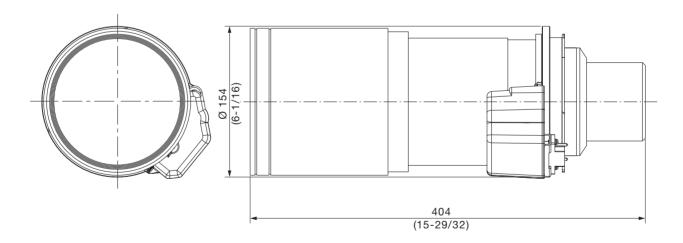
This zoom lens is designed for use with Panasonic's applicable projectors. The lens makes it possible to vary the projection distance by changing the focal distance.

NOTE: Please use the lens only on the specified Panasonic projector.

Specifications	
F value:	2.5–2.7
Focal distance (f):	154–289 mm
Throw ratio:	7.87-14.8:1 for PT-RQ32K (16:10 aspect ratio) 7.34-13.8:1 for PT-RZ31K/RZ21K (16:10 aspect ratio) 7.95-14.9:1 for PT-RS30K/RS20K (4:3 aspect ratio)
Lens ID	Compatible models : PT-RQ32K/PT-RZ31K/PT-RS30K/PT-RZ21K/PT-RS20K
Dimensions (W \times H \times D):	154 × 154 × 404 mm (6-1/16 × 6-1/16 × 15-29/32 inches)
Weight:	Approximately 8.5 kg* (18.7 lbs*)
Applicable projector	[Group A] PT-RZ21K/RS20K
	[Group B] PT-RZ31K/RS30K PT-RQ32K

*Average value. May differ depending on the actual unit. The throw ratio is an approximate value calculated by dividing the screen width by the projection distance.

Dimensions



unit : mm (inch) NOTE: This illustration is not drawn to scale.

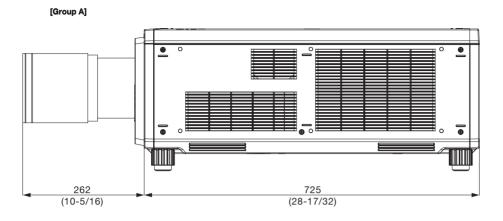
NOTE: Please read the projector's instruction manual for throw distances. Weights and dimensions shown are approximate. Specifications subject to change without notice.

Panasonic

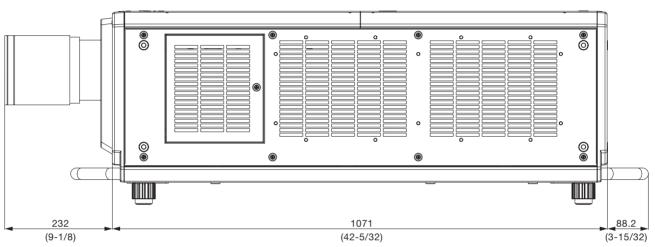
SPEC FILE

Zoom Lens

ET-D3LET80



[Group B]



unit : mm (inch) NOTE: This illustration is not drawn to scale.

NOTE: Please read the projector's instruction manual for throw distances. Weights and dimensions shown are approximate. Specifications subject to change without notice.